

# **Epidemiologic Summary**

## COVID-19 in Ontario: January 15, 2020 to April 27, 2020

This report includes the most current information available from the integrated Public Health Information System (iPHIS) as of **4 p.m. April 27, 2020** and from the Toronto Public Health Coronavirus Rapid Entry System (CORES) as of **2 p.m. April 27, 2020**.

#### Purpose

• This daily report provides an epidemiologic summary of COVID-19 activity in Ontario to date.

#### **Highlights**

- There are 15,381 confirmed cases of COVID-19 in Ontario reported to date in iPHIS. This represents an increase of 525 confirmed cases from the previous report.
  - 41.6% of cases are male, 57.5% are female.
  - 44.6% of cases are 60 years of age and older.
  - Greater Toronto Area public health units account for 59.4% of cases.
  - 11.3% of cases were hospitalized.
- 951 deaths have been reported (please note there may be a reporting delay for deaths in iPHIS).
   This is an increase of 59 deaths from the previous report.
- 176 outbreaks have been reported in long-term care homes. This is an increase of 6 outbreaks from the previous report.
- 476 deaths have been reported among residents/patients in long-term care homes. This is a change of 21 deaths from the previous report.

## **Case Characteristics**

Table 1. Summary of cases of COVID-19: Ontario, January 15, 2020 to April 27, 2020

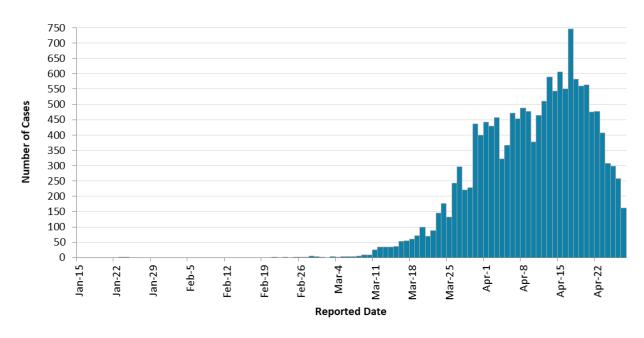
	Number	Percentage
Number of cases <sup>1</sup>	15,381	N/A
Change from previous report	525	3.5% increase
Gender: Male	6,392	41.6
Gender: Female	8,848	57.5
Ages: 19 and under	346	2.2
Ages: 20-39	3,521	22.9
Ages: 40-59	4,644	30.2
Ages: 60-79	3,420	22.2
Ages: 80 and over	3,443	22.4
Number of cases in health care workers	2,144	13.9

<sup>&</sup>lt;sup>1</sup> Cases and rates by public health units are provided in Appendix A.

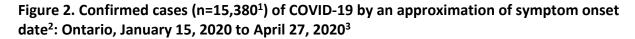
Note: 141 cases did not specify male or female. Seven cases had an unknown age.

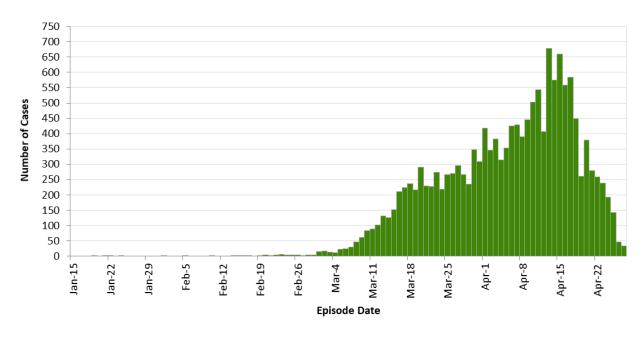
## Time

Figure 1. Confirmed cases (n=15,381) of COVID-19 by reported date: Ontario, January 15, 2020 to April 27, 2020<sup>1</sup>



<sup>&</sup>lt;sup>1</sup> Interpret case counts for the most recent days (approximately 3 days) with caution due to reporting lags.

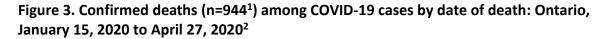


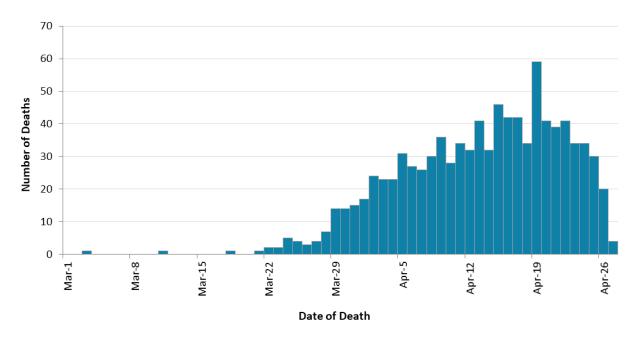


<sup>&</sup>lt;sup>1</sup>This count excludes the 1 cases that did not have an episode date reported.

<sup>&</sup>lt;sup>2</sup> This date, referred to as episode date, is intended to approximate symptom onset date. It is calculated based on either the date of symptom onset, specimen collection/test date, or the date reported to public health.

<sup>&</sup>lt;sup>3</sup> Interpret case counts for the most recent days (approximately 14 days) with caution due to reporting lags.





<sup>&</sup>lt;sup>1</sup>This count excludes the 7 cases that did not have a date of death reported.

<sup>&</sup>lt;sup>2</sup> Interpret case counts for the most recent days with caution due to reporting lags.

# **Exposure**

Table 2. Confirmed cases (n=15,381) of COVID-19 by exposure type: Ontario, January 15, 2020 to April 27, 2020

	Number	Percentage
Travel <sup>1</sup>	1,353	8.8
Close contact of a confirmed case	3,028	19.7
Community transmission	5,610	36.5
Information pending	5,390	35.0

<sup>&</sup>lt;sup>1</sup>Travel within the 14 days prior to becoming ill.

# Severity

Table 3. Confirmed cases (n=15,381) of COVID-19 by severity: Ontario, January 15, 2020 to April 27, 2020

	Number	Percentage
Cumulative deaths reported (please note there may be a reporting delay for deaths in iPHIS)	951	6.2
Change from previous report	59	6.6% increase
Deaths reported in ages: 19 and under	0	0.0
Deaths reported in ages: 20-39	6	0.2
Deaths reported in ages: 40-59	42	0.9
Deaths reported in ages: 60-79	256	7.5
Deaths reported in ages: 80 and over	647	18.8
Cumulative intensive care <sup>1</sup>	437	2.8
Cumulative hospitalized <sup>1</sup>	1,736	11.3
Number of resolved <sup>2</sup> cases	8,964	58.3

<sup>&</sup>lt;sup>1</sup> These refer to all hospitalized or ICU admitted cases, not cases that are currently hospitalized or in ICU.

<sup>&</sup>lt;sup>2</sup> Cases that are 14 days past symptom onset (if available) or 14 days past the episode date are classified as resolved for non-fatal cases that are not currently listed as hospitalized. Cases are also classified as resolved if the case is reported as "recovered" in iPHIS.

# Geography

Figure 4. Confirmed cases (n=15,381) of COVID-19 by public health unit: Ontario, January 15, 2020 to April 27, 2020

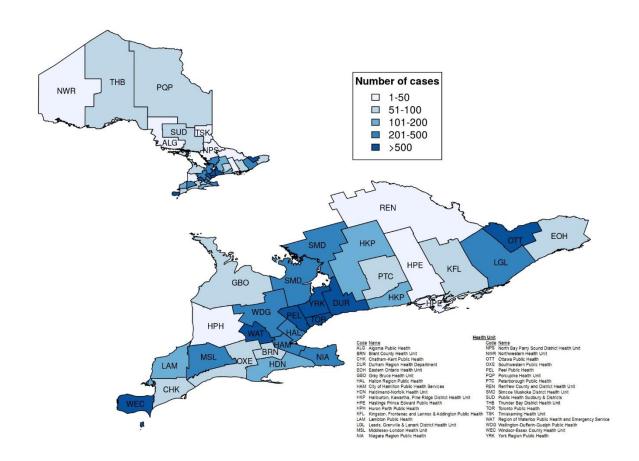
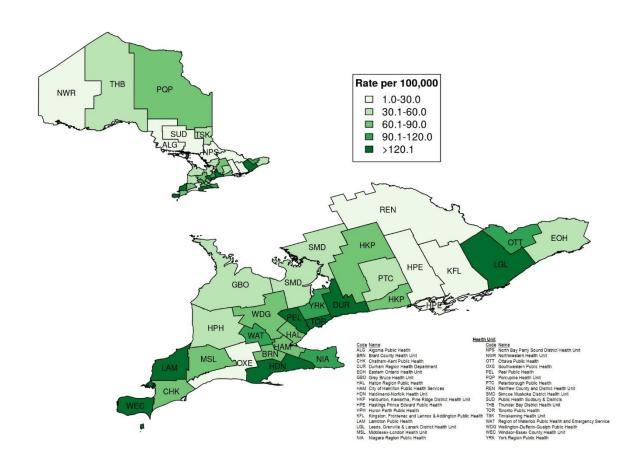


Figure 5. Rate of confirmed cases of COVID-19 by public health unit: Ontario, January 15, 2020 to April 27, 2020



## Outbreaks in Institutions and Public Hospitals

Table 4. Confirmed COVID-19 outbreaks reported in long-term care homes and hospitals and total number of associated cases: Ontario, January 15, 2020 to April 27, 2020

Indicator	Long-Term Care Homes	Hospitals	
Cumulative number of confirmed COVID-19 outbreaks	176	55	
Total number of cases <sup>1,2,3</sup> reported as part of the confirmed COVID-19 outbreaks	3,277	364	
Cases reported among residents/patients	2,240	180	
Cases reported among staff	1,033	181	
Total number of deaths <sup>1,2,3</sup> reported as part of the confirmed COVID-19 outbreaks	477	20	
Deaths reported among residents/patients	476	20	
Deaths reported among staff	1	0	

<sup>&</sup>lt;sup>1</sup> Includes all outbreak-related cases and deaths reported in aggregate outbreak summary counts, regardless of whether the case was laboratory confirmed (deaths among non-laboratory confirmed cases reported here are not included in Table 3).

Data Source: integrated Public Health Information System (iPHIS) database.

<sup>&</sup>lt;sup>2</sup> May include cases and deaths other than residents/patients or staff, such as volunteers. As a result, the total number of cases and deaths may be greater than the number of cases and deaths reported in residents or staff.

<sup>&</sup>lt;sup>3</sup> Counts may fluctuate from previous reports due to updates made by health units as additional information about the outbreak is reported.

#### **Technical Notes**

#### **Data Sources (Case Data)**

- The data for this report were based on information extracted from the Ontario Ministry of Health (MOH) integrated Public Health Information System (iPHIS) database, as of **April 27, 2020** at **4 p.m.** and data extracted from the Toronto Public Health (Coronavirus Rapid Entry System) CORES, as of **April 27, 2020** at **2 p.m.**
- iPHIS and CORES are dynamic disease reporting systems, which allows ongoing updates to data previously entered. As a result, data extracted from iPHIS and CORES represent a snapshot at the time of extraction and may differ from previous or subsequent reports.
- Ontario population projection data for 2020 were sourced from Ontario Ministry of Health, IntelliHEALTH Ontario. Data were extracted on November 26, 2019.

#### **Data Caveats:**

- The data only represent cases reported to public health and recorded in iPHIS and CORES. As a result, all counts will be subject to varying degrees of underreporting due to a variety of factors, such as disease awareness and medical care seeking behaviours, which may depend on severity of illness, clinical practice, changes in laboratory testing, and reporting behaviours.
- Lags in iPHIS and CORES data entry due to reduced holiday and weekend staffing may result in lower case counts than would otherwise be recorded.
- Only cases meeting the confirmed case classification as listed in the MOH <u>COVID-19 case</u> definition are included in the report counts from iPHIS or CORES.
- Case episode date is based on an estimate of the best date of disease onset. This date is calculated based on either the date of symptom onset, specimen collection/test date, or the date reported to public health.
- Orientation of case counts by geography is based on the diagnosing health unit (DHU). DHU
  refers to the case's public health unit of residence at the time of illness onset and not
  necessarily the location of exposure. Cases for which the DHU was reported as MOH (to signify a
  case that is not a resident of Ontario) have been excluded from the analyses.
  - GTA health units include: Durham Region Health Department, Peel Public Health, Toronto Public Health and York Region Public Health
- Exposure type is determined by examining the exposure and risk factor fields from iPHIS to
  determine whether a case travelled, was a contact of a case or neither. A hierarchy has been
  applied as follows: Travel-related > Close contact of a confirmed case > Community transmission
  > Information pending.
- Exposure type is determined from CORES by examining the risk factor fields from CORES to determine whether a case travelled, was a contact of a case or neither. A hierarchy has been

- applied as follows: Travel-related > Close contact of a confirmed case > Community transmission > Information pending
- Deaths are determined by using the outcome field in iPHIS. Any case marked 'Fatal' is included in the deaths data. Deaths are included whether or not COVID-19 was determined to be a contributing or underlying cause of death as indicated in the iPHIS field Type of Death.
  - The date of death is determined using the outcome date field for cases marked as 'Fatal' in the outcome field.
- iPHIS cases for which the Disposition Status was reported as ENTERED IN ERROR, DOES NOT MEET DEFINITION, DUPLICATE-DO NOT USE, or any variation on these values have been excluded.
- To provide a measure of the impact of COVID-19 on long-term care homes and hospitals, the number of outbreaks and the associated cases are reported. To obtain the case and deaths data for these outbreaks, the aggregate counts recorded by public health units in the outbreak's summary counts section of iPHIS is used. This information is presented in table 4.
  - Previously only a select number of persons in institutional outbreaks would be tested for COVID-19, and there could still be circumstances where not all individuals end up being tested (e.g., the person dies before they can be tested).
  - These counts may not be updated as frequently as the information for laboratory-confirmed cases.
  - The information in the aggregate counts can not necessarily be reconciled with the laboratory-confirmed case data.

# Appendix A

Table 1. Confirmed cases (n=15,381) of COVID-19 by public health unit: Ontario, January 15, 2020 to April 27, 2020

Public Health Unit Name	Cases	Rate per 100,000 population
Northwestern Health Unit	15	17.1
Thunder Bay District Health Unit	70	46.7
TOTAL NORTH WEST	85	35.8
Algoma Public Health	13	11.4
North Bay Parry Sound District Health Unit	14	10.8
Porcupine Health Unit	57	68.3
Public Health Sudbury & Districts	52	26.1
Timiskaming Health Unit	12	36.7
TOTAL NORTH EAST	148	26.5
Ottawa Public Health	1,206	114.4
Eastern Ontario Health Unit	91	43.6
Hastings Prince Edward Public Health	40	23.7
Kingston, Frontenac and Lennox & Addington Public Health	58	27.3
Leeds, Grenville & Lanark District Health Unit	304	175.6
Renfrew County and District Health Unit	15	13.8
TOTAL EASTERN	1,714	89.0
Durham Region Health Department	905	127
Haliburton, Kawartha, Pine Ridge District Health Unit	160	84.7
Peel Public Health	2,211	137.7

Public Health Unit Name	Cases	Rate per 100,000 population
Peterborough Public Health	84	56.8
Simcoe Muskoka District Health Unit	254	42.4
York Region Public Health	1,401	114.3
TOTAL CENTRAL EAST	5,015	111.9
Toronto Public Health	4,619	148.0
TOTAL TORONTO	4,619	148.0
Chatham-Kent Public Health	66	62.1
Grey Bruce Health Unit	74	43.6
Huron Perth Public Health	44	31.5
Lambton Public Health	174	132.9
Middlesex-London Health Unit	382	75.3
Southwestern Public Health	56	26.5
Windsor-Essex County Health Unit	561	132.1
TOTAL SOUTH WEST	1,357	80.3
Brant County Health Unit	98	63.1
City of Hamilton Public Health Services	404	68.2
Haldimand-Norfolk Health Unit	176	154.3
Halton Region Public Health	433	69.9
Niagara Region Public Health	462	97.8
Region of Waterloo Public Health and Emergency Services	608	104.0
Wellington-Dufferin-Guelph Public Health	262	84.0
TOTAL CENTRAL WEST	2,443	85.7
TOTAL ONTARIO	15,381	103.5

#### Disclaimer

This document was developed by Public Health Ontario (PHO). PHO provides scientific and technical advice to Ontario's government, public health organizations and health care providers. PHO's work is guided by the current best available evidence at the time of publication.

The application and use of this document is the responsibility of the user. PHO assumes no liability resulting from any such application or use.

This document may be reproduced without permission for non-commercial purposes only and provided that appropriate credit is given to PHO. No changes and/or modifications may be made to this document without express written permission from PHO.

#### Citation

Ontario Agency for Health Protection and Promotion (Public Health Ontario). Epidemiologic summary: COVID-19 in Ontario – January 15, 2020 to April 27, 2020. Toronto, ON: Queen's Printer for Ontario; 2020.

#### For Further Information

For more information, email cd@oahpp.ca.

#### **Public Health Ontario**

Public Health Ontario is a Crown corporation dedicated to protecting and promoting the health of all Ontarians and reducing inequities in health. Public Health Ontario links public health practitioners, front-line health workers and researchers to the best scientific intelligence and knowledge from around the world.

For more information about PHO, visit <u>publichealthontario.ca</u>.

